


# Milestones of Hager wiring accessories











1919

Berker Brothers began to manufacture the first batch of rotary switches in Schalksmühle. Every detail was as simple, elegant, and functional as all Berker's other subsequent models.

1948

Traditionally, water-proof switches are made of cast resin or ceramics. Therefore, Berker's molded plastics rotary switch is a real innovation. The threads of the rotary switch are pressed into the top of the gland cover and grease cavity seals are installed on the axle. This type of switches features optimal waterproof performance. Its basic design features remained unchanged for decades of years.

1966

Although it seems quite natural today, dating back to 1966, the launch of a switch equipped with a dismountable switch cover that can be backfilled after the completion of the painting engineering indicated a significant innovation and great progress in terms of convenience. Moreover, since the switch cover is easy to change, many of the 1966 rocker switches are still in good keep today and can still work normally.

1980

The combination of circle and square was one of our most successful products in the grim technical environment in the 1980s.

1996

'Twinpoint' design has interchangeable decorative rings, which provides all kinds of design possibilities



1928



Form + Function: When Bauhaus began to carry this concept forward. Berker Brothers have turned to the famous architect Louis works of art-That is Henri Sullivan's design concept. Functional and perfect design combined with reliable technology-Berker's switches already had all the elements that a product needs to become classic. These products later became classic indeed.



The cover of this type

of switch is as colorful

as any of the modern

why this colorful sample

is called 'Chagall'.

1972

A big success, where modularization is used, the first type of stainless all-metal switch- Another real innovation.



1983

An expert to deal with difficult tasks: 'ISO-Panzer' has excellent waterproof and shockproof performances excellent waterproof and shockproof performances



1999

TS series can not only assist in creating special lighting effect, but can also combine KNX system for operating the complete smart home system.



#### 2003

Full ranges included system 8000, 9000, 9088 metal ranges for Asia launched.



#### 2008

The greatest feature of TS Crystal Ball is its glittering Swarovski crystal and sensitive optical reflection sensor, very charming.



#### 2009

Touch of style as system 10088 equipped with large rocker and blue LED indication.



#### 2016

Berker Q.7 not only highlights its form, functions, and craftsmanship, but also lifts architectural individuality and material application to a higher level.



#### 2020

Hager Dream,
Hager Inspire,
Hager Muse with
best-in-class
aesthetics design,
quality and full
functions to answer
all needs.



#### 2004

Intelligence is a kind of beauty. Undoubtedly, B.IQ looks very beautiful: The first type of smart and fashionable home control unit in the world indicates the arrival of the new era of comfort.



#### 2007

Only by touching...
That is the artistic state to start to control a room. Technical progress makes it possible for us to combine minimalism with modern technology and create a new exchange mode.



#### 2011

R.1 series explains its design of round angle of the excircle in its unique way. It has a soft framework outline and all kinds of functional versions. It is a good choice for all residential and decoration projects.



#### 2013

stylea with slim and nice profile large rocker provided affordable option.



#### 2018

Dream series, designed by the European designer, Erwin van Handenhoven, a winner of many international awards, bring elegant life experience to customers.






#### Socket with USB charger

The socket equipped with two 2.4A USB chargers, which intelligently adapt to mobile devices with different power consumptions, ensure the charging safety and efficiency.

#### **Multi-gang frame**

Conjoined switch combination, convenient and beautiful.





#### **Color options**

Pursuing vibrancy and elegance with optional colors, white, aurora silver, knight black, shine the style and good taste.

# Beehive-like plate

Beehive structure, praised highly in aviation technology, has the advantages of super-strong intensity and light weight. It is used for support of the switch panel, which makes it firmer and more durable.





#### **Extra-large wiring capacity**

The U-shaped screw terminal can hold three 4mm<sup>2</sup> electrical cables, making wiring work easier and faster.

### Extra-thin back mechanism

With fine craft, designed precisely, only for the purpose of providing abundant wiring space and convenient installation means.





## Terminal screws are prevented from dropping

We do everything no matter how small it is for pursuit of quality. The screw terminals are designed to provide installers with more practical use, preventing screws from dropping off during installation. We regard it as our ultimate mission to increase efficiency.






#### **High 16AX rating**

The rated current of switch is 16AX, which meets the requirements of using electricity safely in all aspects.

## **USB** protected against surge voltages

Protection against transient surge voltage for the USB circuits is provided at 2500Vac, 2.5 times higher than IEC requirement. USB output maintains at 5Vdc to ensure optimum safety for users and equipment being charged.





#### **Shutter**

Having safety awareness all the time comes from the care for family members. The socket panel is designed with child lock, preventing unintended access by young children.



Hager Muse series	Page
Switches	12
Dimmer and fan controller switches	13
Double pole control switches	13
Connection unit	14
15A and 16A socket outlets	14
5A and 10A socket outlets	15
13A socket outlets	15
Communication and data	16
Hotel range	17
Others	18
Product standard	19
Ingress protection	22
Circuit diagram	23
Application	26
Success cases	32



- Complies with IEC 60669-1 CB certificate
- 'AX' rated No need to derate for fluorescent loads
- Supplied with M3.5 x 37 mm long fixing screws
- Capacity of each terminal: 3 x 1.5 mm²
- 2 X 2.5 mm<sup>2</sup>
- Two way switches can be wired either 1 way or 2 way
- Terminal markings denote:

L1 = one way

L2 = two way
C = common

- Material: Polycarbonate

		Description	Pack qty.	Cat. Ref. White	Cat. Ref. Aurora Silver	Cat. Ref. Knight Black
		Large dolly switch 16AX, 1 gang 1 way	10	WGML111	WGML111AS	WGML111KB
		16AX, 1 gang 2 way	10	WGML112	WGML112AS	WGML112KB
WGML111 WGML112	WGML121 WGML122	16AX, 2 gang 1 way	10	WGML121	WGML121AS	WGML121KB
WGML112	WGIVIL 122	16AX, 2 gang 2 way	10	WGML122	WGML122AS	WGML122KB
		16AX, 3 gang 1 way	10	WGML131	WGML131AS	WGML131KB
		16AX, 3 gang 2 way	10	WGML132	WGML132AS	WGML132KB
		16AX, 4 gang 1 way	10	WGML141	WGML141AS	WGML141KB
WGML131 WGML132	WGML141 WGML142	16AX, 4 gang 2 way	10	WGML142	WGML142AS	WGML142KB
WOM! 449	٥	10AX, 1 gang intermediate  10A, 1 gang bell switch mark bell symbol	10	WGML113	WGML113AS WGML111BAS	WGML113KB WGML111BKE
WGML113	WGML111B	10A, 1 gang press switch mark "EXIT"	10	WGML111E	WGML111EAS	WGML111EKE
WGML111E						
		Press switch 10A, 1 gang	10	WGML111P	WGML111PAS	WGML111PKE
		10A, 2 gang	10	WGML121P	WGML121PAS	WGML121PKB
WGML111P	WGML121P	10A, 3 gang	10	WGML131P	WGML131PAS	WGML131PKE
		10A, 4 gang	10	WGML141P	WGML141PAS	WGML141PKE

WGML131P

WGML141P

- Material: Polycarbonate



- Complies with IEC 60669-2-1
- Supplied with M3.5 x 37 mm long fixing screws
- Material: Polycarbonate
- Capacity of each terminal:  $3 \times 1.5 \text{ mm}^2$

		Description	Pack qty.	Cat. Ref. White	Cat. Ref. Aurora Silver	Cat. Ref. Knight Black
		250VA single fan control	6	WGMEFR250	WGMEFR250AS	WGMEFR250KB
-(2)	(0)	40-500W single dimmer, 2 way	6	WGMEDR500	WGMEDR500AS	WGMEDR500KB

#### Hager Muse

#### Double pole control switches

WGMEDR500

- Complies with IEC 60669-1 CB certificate

WGMEFR250

- Supplied with M3.5 x 37 mm long fixing screws
- Capacity of each terminal:20AX
- L, N, E: 2 x 4 mm<sup>2</sup>

32A, 45A

L, N :  $2.5 \text{ mm}^2 \sim 16 \text{ mm}^2$ E x 2 :  $2.5 \text{ mm}^2 \sim 16 \text{ mm}^2$ 

Cat. Ref. Pack Cat. Ref. Cat. Ref. Description qty. White Aurora Knight Silver Black DP switch 20AX, 1 gang 10 WGML2D1 WGML2D1AS WGML2D1KB 20AX, 2 gang 10 WGML2D2 WGML2D2AS WGML2D2KB 20AX, 1 gang with LED 10 WGML2D1N WGML2D1NAS WGML2D1NKB WGML2D1 WGML2D2 WGML2D2N WGML2D2NAS WGML2D2NKB 20AX, 2 gang with LED 10 WGML2D12NKB WGML2D12N WGML2D12NAS 20AX, 1 gang 2 way with LED 10

WGML2D1N WGML2D2N Remark: Grey reference product - coming soon

Special marks	Abbreviation	Special marks	Abbreviation	Special marks	Abbreviation
"AIR CONDITONER"	AC	"HOB"	HB	"WASHER"	WS
"DISH WASHER"	DW	"HOOD"	HD	"WASHING MACHINE"	' WM
"DRYER"	DR	"MICROWAVE"	MW	"WATER HEATER"	WH
"FRIDGE"	FR	"OVEN"	OV		

Example: "WATER HEATER" WH

20AX 1 gang with LED WGML2D1NWH WGML2D1NASWH WGML2D1NKBWH





Control switch with LED 32A with LED	8	WGMR32D1	WGMR32D1AS	WGMR32D1KB
45A with LED	8	WGMR45D1	WGMR45D1AS	WGMR45D1KB

Subject to change without prior notice



- Complies with BS 5733 IEC 60998-1 IEC 60998-2-1 BS 1363-4 (Fused connection units)
- Supplied with M3.5 x 37  $_{\mbox{\scriptsize mm}}$ long fixing screws
- Capacity of each terminal:
- L, N, E: 4 x 2.5mm $^{\scriptscriptstyle 2}$  or 2 x 4mm $^{\scriptscriptstyle 2}$ or 1 x 6mm<sup>2</sup>

#### 45A

L, N, E: 7 x 2.5mm<sup>2</sup> or 4 x 4mm<sup>2</sup> or 2 x  $6 \text{mm}^2$ 

13A FCU L, N: 3 x 4.0 mm<sup>2</sup> E:2 x 4.0 mm<sup>2</sup>

- Material: polycarbonate

		Description	Pack qty.	Cat. Ref. White	Cat. Ref. Aurora Silver	Cat. Ref. Knight Black
		25A with flex outlet	14	WGMR25	WGMR25AS	WGMR25KB
WGMR25	WGMR45	45A with flex outlet	10	WGMR45	WGMR45AS	WGMR45KB
		13A fused with flex outlet	10	WGMR13	WGMR13AS	WGMR13KB
The state of the s		13A fused with LED + flex outlet	10	WGMR13N	WGMR13NAS	WGMR13NKB
WGMR13	WGMR13N	13A switched fused with flex outlet	10	WGMR13S	WGMR13SAS	WGMR13SKB
		13A switched fused with flex outlet, with LED	10	WGMR13SN	WGMR13SNAS	WGMR13SNKB
WGMR13S	WGMR13SN	Remark: Grey reference product - co	ming so	oon		

#### **Hager Muse**

#### 15A and 16A socket outlets

- Complies with
- Supplied with M3.5 x 37  $\,\mathrm{mm}$
- USB output current
- Material: Polycarbonate

BS 546 (15A SS 472 (15A	,	long fixing screws	2.4A (ľ	Max)				
IEC 60884-1 (German socket) (Euro-American socket)		- Capacity of each terminal: L, N, E : 3 X 2.5 mm² or 2 X 4.0 mm²	Integral rocker design of     switched sockets provides     clear red 'on' indication					
(Luro-Amen	Carr Socket)	2 X 4.0 mm	Clear	ed on indication				
		Description	Pack qty.	Cat. Ref. White	Cat. Ref. Aurora Silver	Cat. Ref. Knight Black		
		15A round pin switched	10	WGMS115S	WGMS115SAS	WGMS115SKB		
• •		16A German with shutter	8	WGMS116S	WGMS116SAS	WGMS116SKB		
WGMS115S	WGMS116S	16A single Euro-American	10	WGMS116EA	WGMS116EAAS	WGMS116EAKB		
	4 b	16A twin Euro-American	10	WGMS216EA	WGMS216EAAS	WGMS216EAKB		
4 1	4.5	16A single switched universal	10	WGMS116IS	WGMS116ISAS	WGMS116ISKB		
WGMS116EA	WGMS216EA	16A twin switched universal	12	WGMS216IS	WGMS216ISAS	WGMS216ISKB		
	0 6	16A single switched universal + 2x USB chargers	8	WGMS116ISUSB	WGMS116ISUSBAS	WGMS116ISUSBKB		
	4 4 4	16A, 2+3 pin universal	8	WGMS216UI	WGMS216UIAS	WGMS216UIKB		
WGMS116IS	WGMS216IS							
= -	4.5							

WGMS116ISUSB

WGMS216UI



- Complies with BS 547 (5A socket) SS 472 (5A socket) IEC 60884-1 (10A socket)
- Supplied with M3.5 x 37 mm long fixing screws
- Capacity of each terminal: L, N, E: 3 X 2.5 mm<sup>2</sup> or 2 X 4.0 mm<sup>2</sup>

- Integral rocker design of switched sockets provides clear red 'on' indication
- Material: Polycarbonate





Description	Pack qty.	Cat. Ref. White	Cat. Ref. Aurora Silver	Cat. Ref. Knight Black
<b>Socket outlet</b> 5A, round pin switched	10	WGMS105S	WGMS105SAS	WGMS105SKB
10A, 2 pin switched universal	10	WGMS110US	WGMS110USAS	WGMS110USKB
10A, 2 pin + 2 pin universal	10	WGMS210U	WGMS210UAS	WGMS210UKB

WGMS210U

Remark: Grey reference product - coming soon

#### **Hager Muse** 13A socket outlets

- Complies with BS 1363-2 SS 145-2
- Supplied with M3.5 x 37 mm long fixing screws
- USB output current 2.4A (Max)
- Material: Polycarbonate

- Capacity of each terminal: L, N, E: 3 X 2.5 mm<sup>2</sup> or 2 X 4.0 mm<sup>2</sup>
- Integral rocker design of switched sockets provides clear red 'on' indication

Cat. Ref.

White









13A single

Description

10 10











13A single switched with LED

13A twin switched with LED

**WGMS113 WGMS113S**  WGMS113AS WGMS113SAS

Cat. Ref.

Aurora

WGMS113KB WGMS113SKB

10

Pack

qty.

WGMS113N WGMS113NAS

WGMS113NKB

13A single switched + 2 x USB charger 8 13A single switched + 1 x USB charger 8 13A twin

WGMS113SUSB WGMS113S1USB

WGMS113SUSBAS WGMS113SUSBKB WGMS113S1USBAS WGMS113S1USBKB

14

14

14

WGMS213AS

WGMS213KB



13A twin switched

**WGMS213S** WGMS213N

WGMS213SUSB

**WGMS213** 

WGMS213SAS WGMS213NAS

WGMS213SUSBAS

WGMS213SKB WGMS213NKB

WGMS213SUSBKB

WGMS213



Remark: Grey reference product - coming soon

13A twin switched + 2 x USB charger 10

#### WGMS213S



WGMS213N



WGMS213SUSB



- Supplied with M3.5 x 37 mm long fixing screws

- Material: Polycarbonate

long lixing sci	CVVS					
2	2 2	Description	Pack qty.	Cat. Ref. White	Cat. Ref. Aurora Silver	Cat. Ref. Knight Black
WGMT1RJ	WGMT2RJ	RJ11 outlet 1 mod	10	WGMT1RJ	WGMT1RJAS	WGMT1RJKB
		2 mod	10	WGMT2RJ	WGMT2RJAS	WGMT2RJKB
WGMT1RJ6	WGMT1RJ6NM					
		RJ45 cat6 outlet 1 mod	10	WGMT1RJ6	WGMT1RJ6AS	WGMT1RJ6KB
	= =	1 mod without symbol	10	WGMT1RJ6NM	WGMT1RJ6NMAS	WGMT1RJ6NMKB
WGMT2RJ6	WGMT2RJ6NM	2 mod	10	WGMT2RJ6	WGMT2RJ6AS	WGMT2RJ6KB
		2 mod without symbol	10	WGMT2RJ6NM	WGMT2RJ6NMAS	WGMT2RJ6NMKB
WGMT1RJ5	WGMT2RJ5					
		RJ45 cat5e outlet 1 mod	10	WGMT1RJ5	WGMT1RJ5AS	WGMT1RJ5KB
		2 mod	10	WGMT2RJ5	WGMT2RJ5AS	WGMT2RJ5KB
WGMT2RJRJ5 WGMT2RJRJ6						
		<b>RJ11 + RJ45 cat5e</b> 2 mod	10	WGMT2RJRJ5	WGMT2RJRJ5AS	WGMT2RJRJ5KB
WGMT1RJ6LP	WGMT1RJ6LPNM	<b>RJ11 + RJ45 cat6</b> 2 mod	10	WGMT2RJRJ6	WGMT2RJRJ6AS	WGMT2RJRJ6KB
8 8		Plate for RJ45 engine 1 mod	20	WGMT1RJ6LP	WGMT1RJ6LPAS	WGMT1RJ6LPKB
WGMT2RJ6LP	WGMT2RJ6LPNM	1 mod without symbol	20	WGMT1RJ6LPNM	WGMT1RJ6LPNMAS	WGMT1RJ6LPNMKB
5 B		2 mod	20	WGMT2RJ6LP	WGMT2RJ6LPAS	WGMT2RJ6LPKB
•		2 mod without symbol	20	WGMT2RJ6LPNM	WGMT2RJ6LPNMAS	WGMT2RJ6LPNMKB
WGMT2TVRJ5						
0	• III	TV inlet/outlet + RJ45 cat5 2 mod	i <b>e</b> 10	WGMT2TVRJ5	WGMT2TVRJ5AS	WGMT2TVRJ5KB
WGMT1TV	WGMT2TVRJ6	<b>TV inlet/outlet</b> 1 mod	10	WGMT1TV	WGMT1TVAS	WGMT1TVKB
100	0 1	TV inlet/outlet + RJ45 cat6 2 mod	<b>(DATA</b> 10	marking) WGMT2TVRJ6	WGMT2TVRJ6AS	WGMT2TVRJ6KB
WGMT1TVF	WGMT2TVFRJ6	<b>TV outlet, F type</b> 1 mod	10	WGMT1TVF	WGMT1TVFAS	WGMT1TVFKB
SAT		TV outlet, F type + RJ45 Ca 2 mod	a <b>t6 (DA</b> 1	ΓA marking) WGMT2TVFRJ6	WGMT2TVFRJ6AS	WGMT2TVFRJ6KB
WGMTSMATV		SMATV outlet SAT+TV+FM	30	WGMTSMATV	WGMTSMATVAS	WGMTSMATVKB



- Complies with IEC 60669-1 IEC 60669-2-1 IEC 62368-1 (USB)
- Supplied with M3.5 x 37 mm long fixing screws
- Material: Polycarbonate

		Description	Pack qty.	Cat. Ref. White	Cat. Ref. Aurora Silver	Cat. Ref. Knight Black
WGMHDC		16AX, DND & MUR with LED (Indoor)	10	WGMHDC	WGMHDCAS	WGMHDCKB
[ p* ]	-	6W Audio switch	6	WGMEA6	WGMEA6AS	WGMEA6KB
	- 10 - 10 - 10 - 10 - 10 - 10 - 10 - 10	USB charger 4.2A (1 type C) + (2 x type A)	8	WGMS3USB	WGMS3USBAS	WGMS3USBKB
WGMEA6	WGMS3USB	16A key tag - mechanical	6	WGMHKTM	WGMHKTMAS	WGMHKTMKB
		16A key tag - RFID	6	WGMHKTRFID	WGMHKTRFIDAS	WGMHKTRFIDKB
WGMHKTM WGMHKTRFID						

Subject to change without prior notice



		Description	Pack qty.	Cat. Ref. White	Cat. Ref. Aurora Silver	Cat. Ref. Knight Black
		2 gang, multi-gang, horizontal	18	WGMCH2	WGMCH2AS	WGMCH2KB
WGMCH2		3 gang, multi-gang, horizontal	12	WGMCH3	WGMCH3AS	WGMCH3KB
WGMCH3		4 gang, multi-gang, horizontal	12	WGMCH4	WGMCH4AS	WGMCH4KB
		5 gang, multi-gang, horizontal	12	WGMCH4	WGMCH4AS	WGMCH4KB
WGMCH4						
WGMCH5						
		Blank plate 1 gang	20	WGMBP1	WGMBP1AS	WGMBP1KB
		Blank plate (size 2)	10	WGMBP2	WGMBP2AS	WGMBP2KB
WGMBP1		Remark: Grey reference product - col	ming soon			
		Single frame 1 gang frame (vertical) 52 x 65 mm	40	WGMCV1	WGMCV1AS	WGMCV1KB
WGMCV1	WGMC2	2 gang frame	40	WGMC2	WGMC2AS	WGMC2KB
		1 gang frame (horizontal) 65 x 52 mm	40	WGMC1	WGMC1AS	WGMC1KB
		1 gang frame (square) 52 x 52 mm	40	WGMC1S	WGMC1SAS	WGMC1SKB
WGMC1	WGMC1S					
		WA covers (Transparent) IP55 single size	40	XC9003		
	3 1-11	IP55 twin size	40	XC9004		
XC9003	XC9004					



#### Compliance with standards

Regulation 511-01-01 of BS 7671: Requirements for Electrical Installations, IEE Wiring Regulations Sixteenth Edition is of particular importance to specifiers and installers with respect to product standards.

Regulation 511-01-01 requires every item of equipment to comply with the relevant requirements of the applicable British Standard, or Harmonised Standard appropriate to the intended use of the equipment.

#### **British Standards (BS)**

The BSI (British Standards Institution) was the first national standards body in the world. There are now more than 100 similar organisations which belong to the International Organisation for Standardisation (ISO) and the International Electrotechnical Commission (IEC).

British Standards are drawn up by all those who have a particular interest in the subject i.e. manufacturers, users, research organisations, government departments and consumers. This work is co-ordinated by BSI staff, acting as secretaries to the committees where the work is done. All standards are made available for public comment before they are published.

#### Harmonised standards

A Harmonised standard is a European standard formally presented by CENELEC, to the European Commission and published in the commission's official journal. CENELEC is the Comite European de Normalisation Electrotechnique i.e. European Committee for Electrotechnical Standardisation.

BS 7671 part 2 defines a harmonised standard as a standard which has been drawn up by common agreement between national standards bodies notified to the European Commission by all member states and published under national procedures. The UK national standards body is the British Standards Institution. In the UK a harmonised standard will normally be published as a British Standard European Norm i.e. BS EN.

#### **British Standard European Norm (BS EN)**

CENELEC European standards are pre-fixed EN (European Norm). Adoption of the European Standard within the EC is mandatory and member countries of CENELEC are obliged to publish them unchanged. In the UK such standards are further endorsed with the additional prefix 'BS', for example BS EN 60669-1: 1996 is the British Standard European Norm for Switches for household and similar fixed electrical installations.

Whilst a European Standard can be a direct replica of an IEC standard, discussions within CENELEC may result in the formulation of a standard which includes commonly agreed variations and Special National Conditions.

#### International Electrotechnical Commission (IEC)

Founded in 1906 the International Electrotechnical Commission (IEC) is the world organisation that prepares and publishes international standards for all electrical, electronic and related technologies. The membership consists of 60 participating countries, including all the worlds major trading nations and a growing number of industrialising countries.

Foreign national standards based on IEC standards are permitted to be used by BS 7671. However the specifier must verify that any differences between the foreign standard and the corresponding British Standard or Harmonised Standard does not result in any lesser degree of safety than that afforded by compliance with the British Standard. This assessment would probably need to be made by specialists.

#### Conclusion

BS 7671 (IEE Wiring Regulations) recognises equipment which complies with a British Standard or Harmonised Standard appropriate to the intended use of the equipment without the need for further qualification.

Hager products have always been designed and manufactured to a high standard to ensure compliance with the current British or Harmonised Standard. See the table below for further information.



Product description	BS / IEC number	Description		
Switches	BS EN 60669-1 IEC 60669-1 CB certificate	Switches for household and similar fixed electrical installations		
Indicators	BS 5733	General requirements for Electrical Accessories		
Fused connection unit, cord outlets	BS 5733	Switches for household and similar fixed electrical installations with particular requirements for timedelay switches (TDS)		
Dimmers	BS EN 60669-2-3	Switches for household and similar fixed electrical installations with particular requirements for timedelay switches (TDS)		
Frames and plates	BS 5733	Switches for household and similar fixed electrical installations with particular requirements for timedelay switches (TDS)		
10 /16 Amp Wall switch	BS EN 60669-1 IEC 60669-1 CB certificate	Switches for household and similar fixed electrical installation		
Dimmer switches	BS EN 60669-2-1 IEC 60669-2-1	Electronic variable control switches (dimmer switches) for tungsten filament lighting		
13 Amp Socket Outlets	BS 1363- 2 SS145-2	13A plugs, socket-outlets, adaptors and connection units		
15 Amp Switched Socket	BS 546 SS472 MS 1577	Specification. Two-pole and earthing-pin plugs, socket-outlets and socket-outlet adaptors		
20 Amp D.P. Switches	BS EN 60669-1 IEC 60669-1 CB certificate	Switches for household and similar fixed electrical installations		
13 Amp Fused Connection Unit	BS 1363-4	Specification for 13A fused connection units switched and unswitched		
45 Amp D.P. Switches	BS EN 60669-1 IEC 60669-1 CB certificate	Switches for household and similar fixed electrical installations		
45 Amp Cooker Control Unit	BS 4177	Cooker control units		
Shaver Socket Outlet	BS EN 61558-2-5	General Requirements Isolating transformers and safety isolating transformers		
	IEC 61558-2-5	Electromagnetic compatibility, immunity requirements for household CB certificate appliances tools and similar apparatus.		
25 Amp/ Amp Flex Outlet Plate	BS 5733	General Requirements for Electrical Accessories		
BS Batten	BS EN 61184 IEC 61184 BS EN 60238 IEC 60238	Home office shield are T2 rated		
Ceiling rose	BS 67			



#### Objective of CE marking.

CE marking is a "technical passport" which indicates that a product conforms to all relevant directives which require CE marking, thus enabling the product to travel within the E.U.

A directive is a piece of mandatory European Legislation implemented by regulations in all member countries. Its purpose is to allow free movement of goods that are safe and fit for use into and within the European Union.

CE marking is not a quality mark and it does not indicate that any testing or certification has been carried out.

#### The marking.

CE marking is a statement by the manufacturer that the product complies with the essential requirements of all relevant Directives, notably in the area of technical safety and conformity assessment.

CE marking can appear on the product or packaging or documentation or combination thereof dependant upon which directive it has to comply with.

CE marking is a very specific graphical symbol and must be clearly separated from other marks.



#### Directives.

It is the responsibility of the manufacturer or his authorised representative who places the product onto the EC market to decide which Directive(s) apply and to ensure the CE marking is affixed by the dates stated in the relevant directive(s)

For the majority of Hager products only one directive is applicable this is referred to as the Low Voltage Directive. Where some products incorporate electronic devices the Low voltage Directive and the Electromagnetic Compatibility Directive are applicable.

#### The low voltage directive.

EC directives are requirements adopted by the European Council and published in the official journal of the European Communities and are addressed to the member states.

European Council Directive 73/23/EEC with an amendment 93/68/ EEC is known as the Low Voltage Directive.

The low voltage directive has been implemented into UK law by the "Electrical Equipment (Safety) Regulations 1994" and apply to all electrical / electronic equipment operating at a voltage of 50-1000 V a.c. or 75-1500 V d.c.. They do not apply to plugs, socket outlets and adapters which are covered by the Plugs and Sockets (Safety) Regulations 1994.

Relationship between the Electrical Equipment (Safety)
Regulations, Harmonised standards and the IEE Wiring
Regulations Sixteenth Edition.

The Electrical Equipment (Safety) Regulations requires electrical equipment to be safe. Electrical equipment which satisfies the safety provisions of Harmonised standards shall be taken to comply with this requirement, unless there are reasonable grounds for suspecting that the equipment does not so comply.

Regulation 511-01-01 of BS 7671 Requirements for Electrical Installations, IEE Wiring Regulations Sixteenth Edition requires every item of equipment to comply with the relevant requirements of the applicable British Standard, or Harmonised Standard appropriate to the intended use of the equipment.



The Ingress Protection (IP) for all low voltage enclosures up to 1000 V a.c. and 1500 V d.c. is defined in identical fashion by the standards EN 605 29 - IEC 529 it comprises the letters IP followed by two character numerals:

The first character numeral indicated the degree of protection provided by the enclosure with respect to persons, also to the equipment inside the enclosure.

The second character numeral indicated the degree of protection provided by the enclosure with respect to harmful ingress of water; a third character may be used to indicate mechanical strength.

An x signifies that no test has been carried out.

#### The first character numeral:

protection against solid substances

IP	Description	
0		Non-protected
1	[ <u>/</u> ]	Protected against solid objects greater than 50mm
2	[ <u>/</u> ]	Protected against solid objects greater than 12.5mm
3	[3]	Protected against solid objects greater than 2.5mm
4	[]	Protected against solid objects greater than 1.0mm
5	F	Dust-protected
6	<b>F</b>	Dust-tight

#### The second character numeral:

protection against liquid substances

IP	Description	
0		Non-protected
1	3	Protected against dripping water
2	7	Protected against dripping water when tilted up to 15°
3	7	Protected against spraying water
4	7	Protected against splashing water
5	<b>*</b> [ ] <b>*</b>	Protected against water jets
6	<b>* * *</b>	Protected against heavy seas
7	15 cm	Protected against the effect of immersion
8	<b>F</b>	Protected against submersion

#### Additional letter (in option)

Protection of people against access to dangerous parts

	Description
Α	Protected against access of the back of the hand
В	Protected against access of a finger
С	Protected against access of a tool - ø 2.5mm
D	Protected against access of a tool - ø 1mm


#### Additional letter (in option)

Specific information on the product

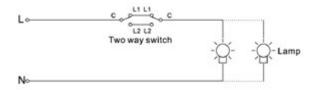
	Description
Н	High voltage material
М	Movements during water test
S	Stationary during water test
W	Bad weather




#### One way switch



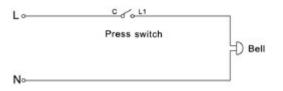
#### Two way switch



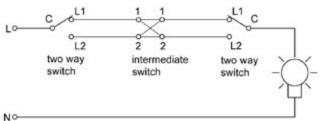
#### Marked BELL switch



#### **Marked PRESS switch**

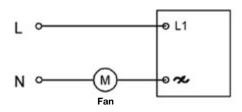


#### Intermediate switch

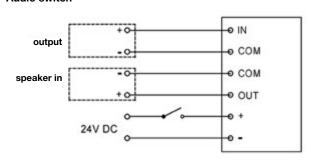


#### ------

#### Fan control

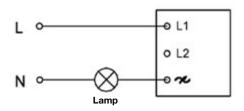


#### Audio switch

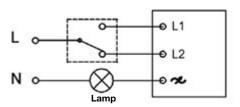


#### Dimmer switch

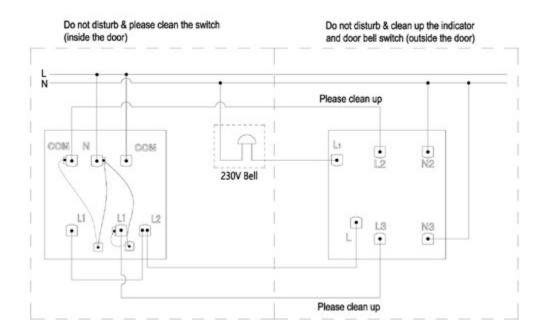
#### 1. One way connection



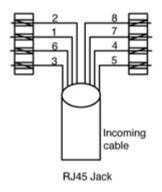
#### 2. Two way connection



Do not disturb and please clean the switch (inside the door) / Do not disturb and please clear the instructions and the doorbell switch (outside the door)

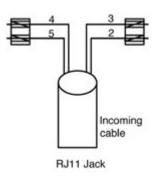


#### RJ45 Computer module cable diagram EIA/TIA 568B



RJ45 Jack pin. EIA/TIA 568B EIA/TIA 568A 1 White/Orange White/Green 2 Orange Green 3 White/Green White/Orange 4 Blue Blue 5 White/Blue White/Blue Orange 6 Green 7 White/Brown White/Brown 8 Brown Brown

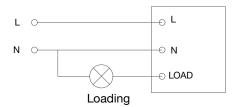
#### RJ11 Telephone plug-in module cable diagram



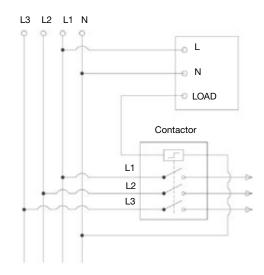
RJ11 Jack pin.

- 2 Blue/White
- 3 White/Blue
- 4 White/Red
- 5 Red/White

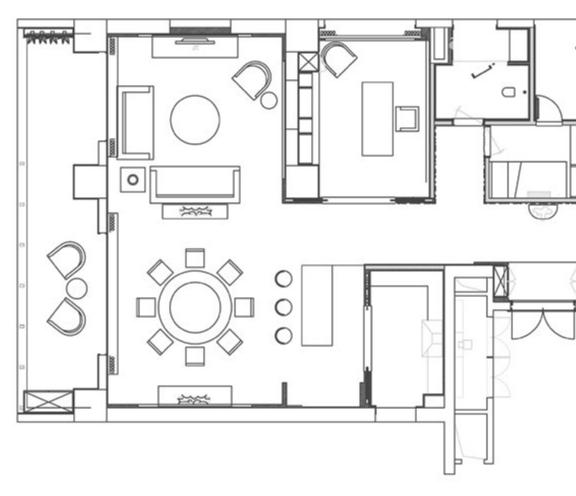
#### Key card Direct load



### **Key card**Connected load through contactor



# Residential application

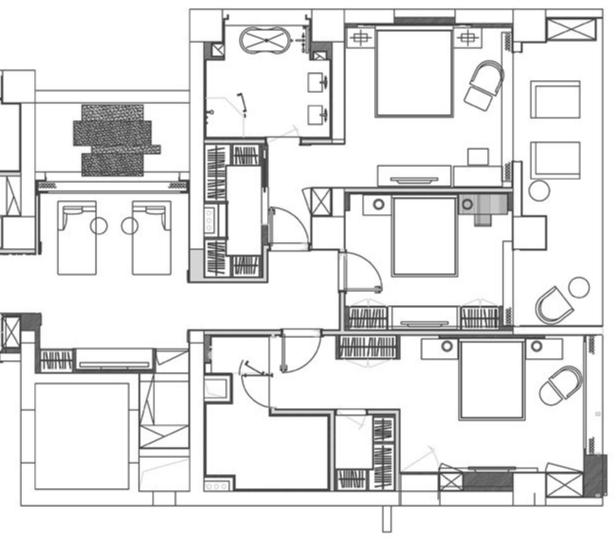


#### Home garden / dining room

Product catalog	QTY	
200W Infrared sensor switch fire control	1	
13A single switched socket	2	
13A twin socket	2	
13A single switched socket + 2 x USB chargers	1	
16AX 1 gang 1 way switch	1	
16AX 2 gang 2 way switch	1	
16AX 2 gang 1 way switch	1	
RJ11 outlet, 1 mod	1	
RJ45 cat6 outlet	1	
TV outlet, 1 mod	1	
2 gang horizontal frame	2	
5 gang horizontal frame	1	

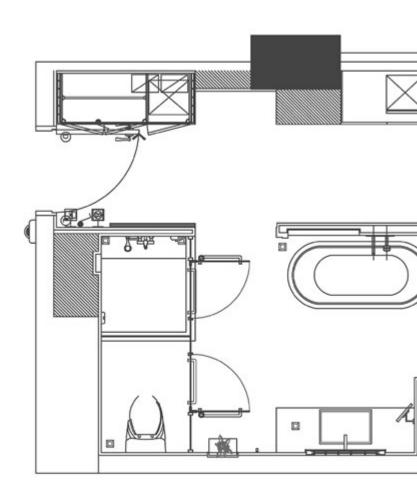
#### Restaurant / kitchen

Product catalog	QTY
13A single switched socket	8
13A twin socket	2
13A single switched socket + 2 x USB chargers	1
16AX 2 gang 2 way switch	1
16AX 2 gang 1 way switch	1
TV outlet, 1 mod	1
3 gang horizontal frame	2



#### Bedroom / dressing room / study room Bathroom / balcony **Product catalog** QTY **Product catalog** QTY 10AX 1 gang intermediate 2 16AX 2 gang 1 way switch 13A twin socket 2 13A single switched socket 2 13A single switched socket + 2 x USB chargers 1 Blank plate 4 16AX 2 gang 1 way switch WA cover (IP55) 2 RJ11 outlet, 1 mod RJ45 cat6 outlet 1 TV outlet, 1 mod 1 Sleeping light 2

# Hotel application

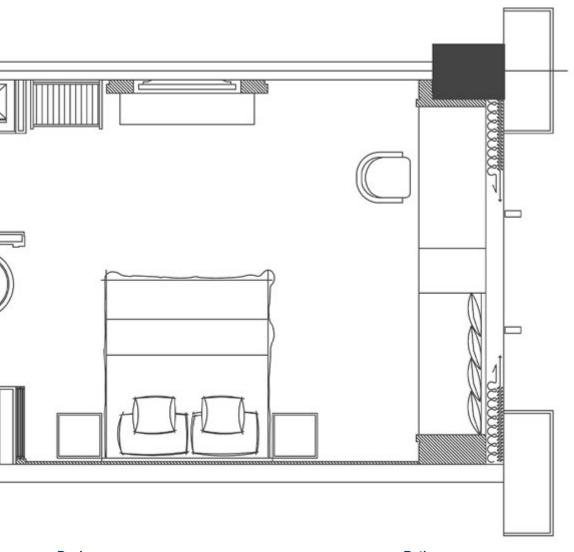


#### Entrance / Bar counter

# Product catalog 4A DND & MUR indicator w/ bell switch 16A key tag RFID 16AX 1 gang 1 way LED switch 16AX 2 gang 2 way LED switch 13A single switched socket

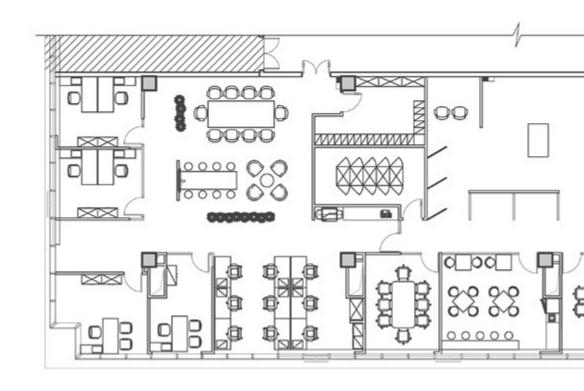
#### Bed

YTÇ	Product catalog	QTY
1	16AX 2 gang 1 way w/ LED switch	1
1	13A single switched socket, 2 x USB chargers	1
1	13A single switched socket	2
1	40-500W 2 way dimmer	2
3	RJ11 outlet, 1 mod	1
	RJ45 ca5e outlet	1
	Sleeping light	1



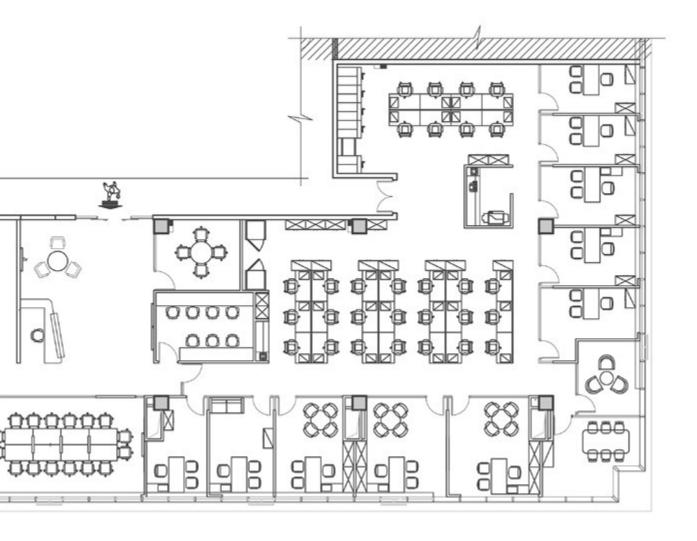
#### Desk **Bathroom Product catalog** QTY **Product catalog QTY** 16AX 2 gang 1 way w/ LED switch 16AX 2 gang 1 way w/ LED switch 1 2 HDMI+VGA 1 Shaver socket 13A single switched socket + 2 x USB chargers 1 Sleeping light 13A single switched socket 2 SOS emergency switch RJ11 outlet, 1 mod 6W Audio switch RJ45 cat6 outlet 13A single switched socket RJ11 outlet, 1 mod WA cover (IP55)

# **Office** application



#### Single office Open area office **Product catalog QTY Product catalog QTY** 16AX 1 gang 1 way switch 8 16AX 1 gang 1 way switch 6 16AX 2 gang 2 way switch 16 16AX 3 gang 1 way switch 10 13A single switched socket 48 16AX 4 gang 1 way switch 8 13A single switched socket + 2 x USB chargers 8 13A single switched socket 100 RJ45 cat6 outlet 16 RJ11+RJ45 ca5e outlet 50 HDMI+VGA 8 6A Audio switch 8 6A Audio switch 8 2 gang horizontal frame 6 2 gang horizontal frame 3 gang horizontal frame 54 16 3 gang horizontal frame

16



#### **Meeting room**

3	
Product catalog	QTY
16AX 1 gang 1 way switch	2
16AX 2 gang 1 way switch	4
16AX 3 gang 1 way switch	4
13A single switched socket	20
RJ11 outlet	2
RJ45 ca6 outlet	12
HDMI+VGA	1
3 gang horizontal frame	6
4 gang horizontal frame	54

#### Public area: reception/ corridor/ pantry/ washroom

12
12
16
4

# Success cases

The courage to try to innovate in architectural design; the design of excellence always brings together a lot of ideas; the pursuit of the ultimate detail and the admiration of superior quality. Today, whether in Munich, Berlin and Hamburg, or in Bolzano, Madrid and Seoul, these ideas can be traced in any building in the world. It is no coincidence that Hager switches and systems can be found in all of these places.

#### Africa

Crystal Cove Hotel, Hurghada, Egypt Somabay, Hurghada, Egypt Hotel Princess, Eilat, Israel Sea Park hotel, Netanya, Israel Mövenpick Resort & Spa Tala Bay, Agaba, Jordan Park Inn by Radisson Nairobi Westlands, Nairobi, Kenya Radisson Blu Nairobi Upper Hill, Nairobi, Kenya Hotel Carlton, Antananarivo, Madagascar La maison des oliviers Hôtel, Marrakech, Morocco Serena - Polana Mar hotel, Maputo, Mozambique Grand Plaza Hotel, Nampula, Mozambique Pemba Express Hotel, Pemba, Mozambique Transcorp Hilton Hotel, Abuja, Nigeria Sheraton Abuja Hotel, Abuja, Nigeria Sheraton Lagos Hotel, Ikeja Lagos, Nigeria Sheraton Hotel, Lagos, Nigeria POD Camps Bay Hotel, Cape Town, South Africa

#### China

Parrot Hotel, Arusha, Tanzania

Sofitel Shenyang Lido, Shenyang

Sleep in hotel, Dar es Salaam, Tanzania

New World Beijing Hotel, Beijing
Fairmont Beijing, Beijing
Marriott Nanjing South Hotel, Nanjing
Grand Hyatt, Hangzhou
Park Hyatt Ningbo Resort & Spa, Ningbo
The Peninsula, Shanghai
Le Royal Meridien Hotel, Shanghai
Swissôtel Grand Shanghai, Shanghai
Mandarin Oriental Pudong, Shanghai
Sofitel Shanghai Sheshan Oriental, Shanghai
JW Marriott, Hangzhou
Four Points by Sheraton Bijie, Guizhou
Kempinski Hotel, Yinchuan

New World Wuhan Hotel Wuhan Mandarin Oriental Hotel Guangzhou Hyatt Place Shenzhen Airport, Shenzhen The Ritz-Carlton, Shenzhen InterContinental, Shenzhen Swissôtel, Foshan

Shangri-La's Sanya Resort & Spa, Hainan

#### Hong Kong & Macau

Island Shangri-La, Hong Kong Penta Hotel Hotel ICON

Sheraton Hotel Tung Chung

Royal Plaza Hotel Ritz Cariton Hotel

Best Western Hotel (Causeway bay & Tsim Sha Tsui)

Harbour Grand Hong Kong Hyatt Regency Hotel Harbourview Horizon Hotel Royal View Hotel Grand Lisboa Macau Studio City Macau

#### Singapore

Galaxy Macau

Grand Hyatt Hotel Goodwood Park Park Regis

Ramada & Days Hotel Singapore at Zhongshan Park Hotel Fort Canning

#### Indonesia

Westin Hotel, Jakarta Courtyard by Marriott, Bali Fairfield by Marriott Sunset Road, Bali The Ritz-Carlton, Bali Resort & Spa, Bali

#### Vietnam

Novotel Nha Trang Sealink Phan Thiet Sheraton Da Nang Radison Blu Cam Ranh Movenpick Cam Ranh Melia Cam Ranh Hanoi Hotel

#### India

Taj Palace, Mumbai Hyatt Place, Hyderabad Ritz Carlton Pune, Pune

Lemon Tree, 3 hotels (Udaipur, Dehradun, Kolkata)

Fairfield Marriott Kolkata, Kolkata

#### Malaysia

Genting Hotel, Genting Highlands
JW Marriott Hotel, Kuala Lumpur
WEIL Hotel Ipoh, Perak
Alila Bangsar Kuala Lumpur, Kuala Lumpur
Hilton Garden Inn Puchong, Selangor
Alwaqf Hotel, Kelantan
Kimberley Hotel, Penang

Iconic Hotel, Penang
VE Hotel & Residence, Bangsar South, Kuala Lumpur

#### Europe

Hotel Sacher, Vienna

Hotel Lux Alpinae, St. Anton am Arlberg
Hotel Schloss Elmau, Elmau
Vigilius Mountain Resort, Lana
Hotel Puerta l'America, Madrid
Lloyd Hotel, Amsterdam
Zentrum für Virtuelles
Engineering ZVE, Stuttgart
Herzogin Anna Amalia Bibliothek, Weimar

minimum bulthaup, Berlin
Privathaus, Berlin
Hyatt Regency, Istanbul
Şişli Marriott, Istanbul
Sheraton Ateşehir, Istanbul
Swissôtel, Istanbul
Le Meridien, Istanbul
Hilton, Izmir
Crowne Plaza, Istanbul

#### Other Countries

Sedona Hotel, Mandalay, Myanmyar Four Seasons Hotel, Seychelles Makati Shangri-La Hotel, Manila





#### **Hager Dream**











#### **Hager Silhouette**



Australia 2016



#### Berker R.1











#### Berker R. Classic













hagerblu visage









#### Berker B.IQ













Hager golf





#### Hager witty





# Hager Design turns technical products into familiar friends.



International designer Erwin van Handenhoven has been working with Hager since 2000 and his designs have repeatedly won international design awards. Erwin became the Product Design Director of Hager Group in 2013, focusing on shaping the future of Hager products and brands, making Hager design an international vane.

Before we start designing a new product, we think about the people it is going to serve. Will it assist or entertain, observe or protect, save time or save energy? Ideally, whatever it does, users will feel it is a reliable "friend". We need to know how to connect with people on an emotional level, to ensure that in return they feel connected to our products.

Design links exquisite emotions to great usability and quality. How to illustrate this better then through this new Hager range? I designed it with special care to become a real trendsetter for good taste. We know that the Asian continent is constantly raising its design sensibility and quality expectations. It is exciting to create in this particular context where tradition and change operate together. This new design range will upgrade the standard of living in a clearly visible way. Hope you enjoy it as much as I do.



# Erwin van Handenhoven

**Hager Group Design Director** 



Hager Electro S.A.S 132 Boulevard d'Europe BP3 67215 Obernai Cedex France

Tel: +33 (0) 3 88 49 50 50

africa.hager.com

